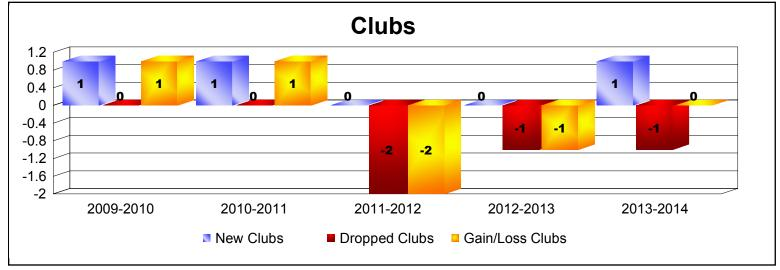
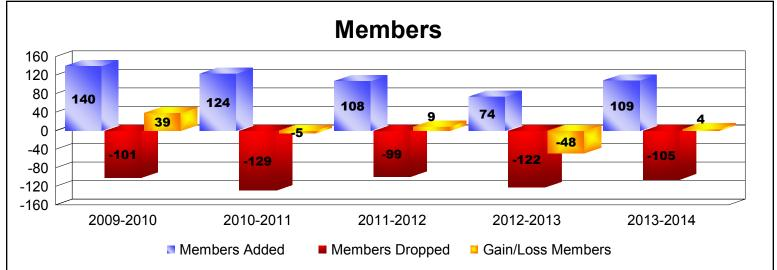
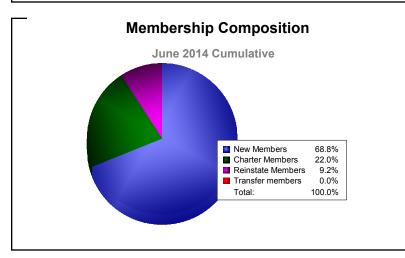
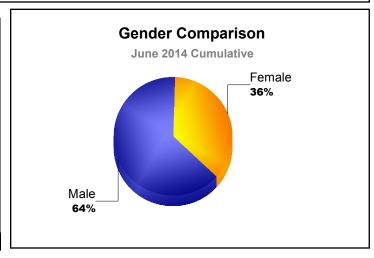
District O 5 As of June 2014 Cumulative

Year	New Clubs	Dropped Clubs	Gain/ Loss Clubs	New Members	Charter Members	Reinstate Members	Transfer Members	Total Member Added	Total Members Dropped	Gain/ Loss Members
2009-2010	1	0	1	107	20	12	1	140	-101	39
2010-2011	1	0	1	96	20	4	4	124	-129	-5
2011-2012	0	-2	-2	105	0	2	1	108	-99	9
2012-2013	0	-1	-1	71	0	1	2	74	-122	-48
2013-2014	1	-1	0	75	24	10	0	109	-105	4
Average	1	-1	0	91	13	6	2	111	-111	0









MBR0065 Page 1 of 1 9/2/2014 12:32:41PM